## CITY OF ASTORIA URBAN RENEWAL AGENCY CLATSOP COUNTY, OREGON

### FINANCIAL REPORT

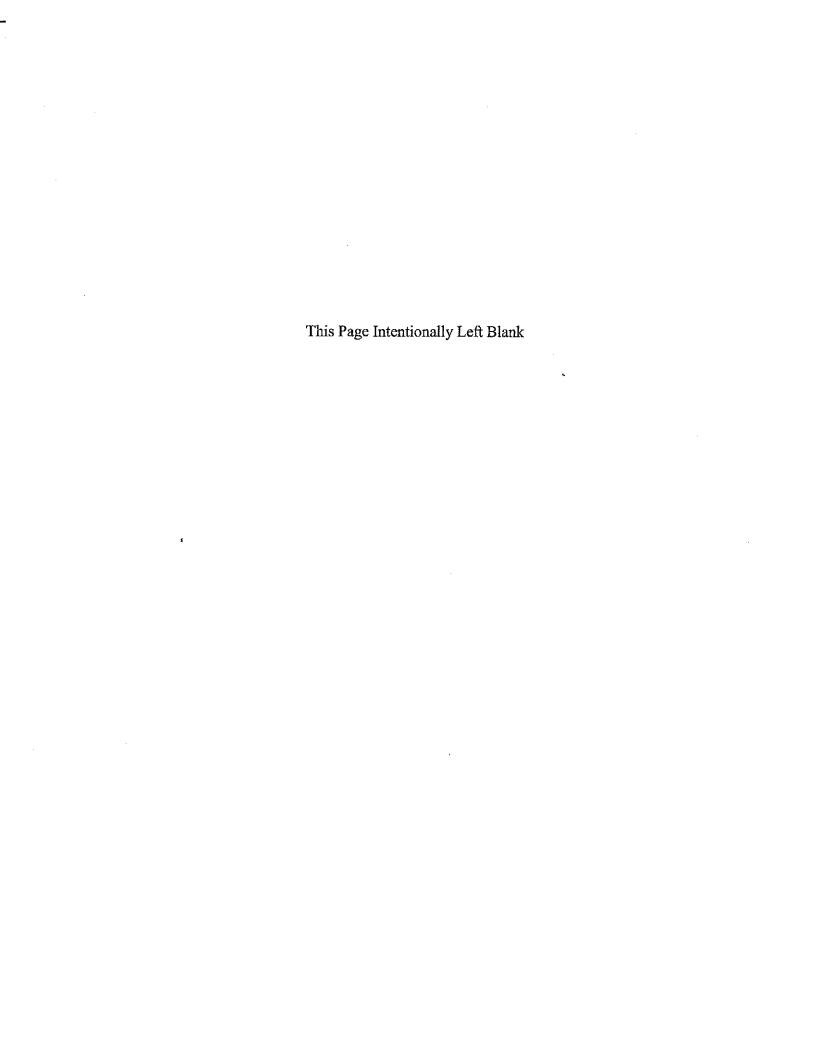
FOR THE YEAR ENDED JUNE 30, 2013

# ASTORIA DEVELOPMENT COMMISSION – A COMPONENT UNIT OF THE CITY OF ASTORIA, OREGON

### FINANCIAL STATEMENTS FOR THE YEAR ENDED JUNE 30, 2013

### **TABLE OF CONTENTS**

INTRODUCTORY SECTION	
Agency Officials	
FINANCIAL SECTION	
Independent Auditors' Report	1
Management Discussion and Analysis	4
BASIC FINANCIAL STATEMENT	
Statement of Net Position	8
Statement of Activities	., g
FUND FINANCIAL STATEMENTS	
Balance Sheet	10
Statement of Revenues, Expenditures and Changes in Fund Balances Governmental Funds	11
Reconciliation of the Statement of Revenues, Expenditures and Changes in Fund Balances of Governmental Funds to the Statement of Activities	12
Notes to Basic Financial Statements	13
REQUIRED SUPPLEMENTARY INFORMATION	
Schedules of Revenues, Expenditures and Changes in Fund Balances Budget and Actual Astor East URD #126	21
SUPPLEMENTARY INFORMATION	
Schedules of Revenues, Expenditures, and Changes in Fund Balances Budget and Actual Astor East URD Bond Reserve Fund #115	23
Schedule of Property Tax Transactions	24
REQUIRED COMMENTS AND DISCLOSURES	
Independent Auditors' Report Required by Oregon State Regulations	25



# ASTORIA DEVELOPMENT COMMISSION – A COMPONENT UNIT OF

### THE CITY OF ASTORIA

### **AGENCY OFFICIALS**

Chairman

Willis L. Van Dusen

Commissioners

Arline LaMear

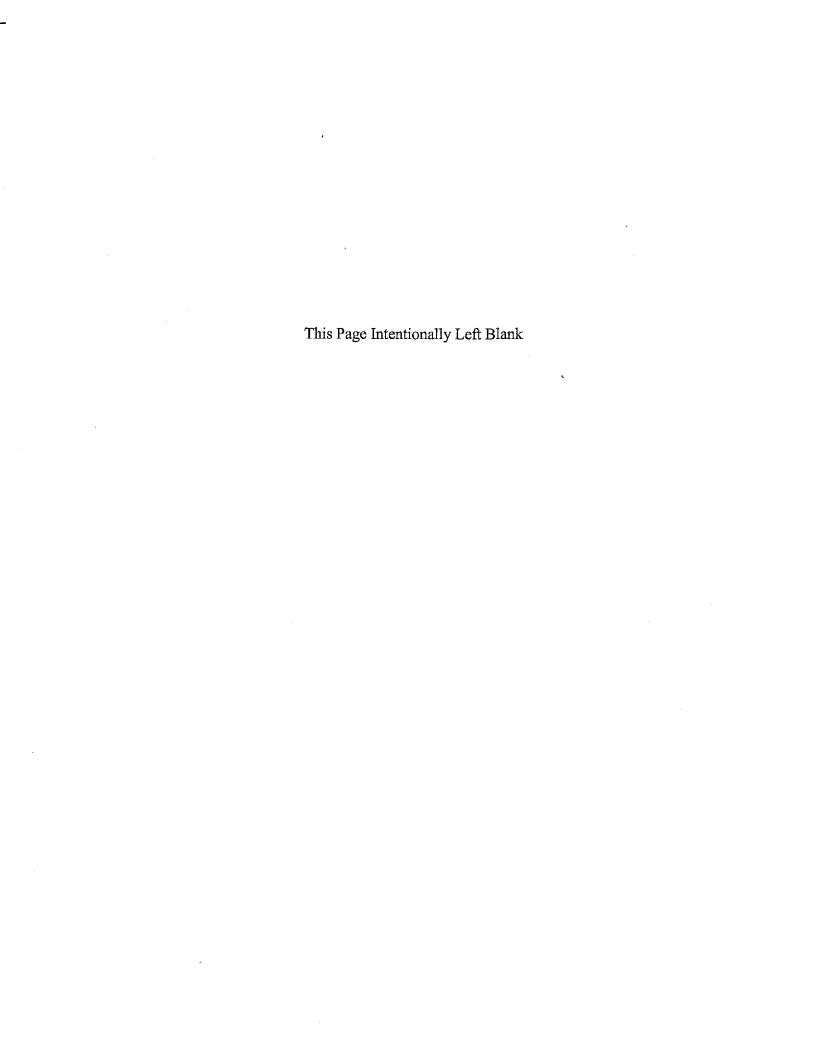
Drew Herzig

Karen Mellin

Russ Warr

Registered Agent

Mark Carlson, CPA





**PAULY, ROGERS, AND CO., P.C.** 12700 SW 72<sup>nd</sup> Ave. Tigard, OR 97223 (503) 620-2632 (503) 684-7523 FAX www.paulyrogersandcocpas.com

December 11, 2013

### INDEPENDENT AUDITORS' REPORT

To the City Council
Astoria Development Commission
Clatsop County, Oregon

### Report on the Financial Statements

We have audited the accompanying financial statements of the governmental activities and each major fund of the Astoria Development Commission (a component unit of the City of Astoria) as of and for the year ended June 30, 2013, and the related notes to the financial statements, which collectively comprise the basic financial statements as listed in the table of contents.

### Management's Responsibility for the Financial Statements

Management is responsible for the preparation and fair presentation of these financial statements in accordance with accounting principles generally accepted in the United States of America; this includes the design, implementation, and maintenance of internal control relevant to the preparation and fair presentation of financial statements that are free from material misstatement, whether due to fraud or error.

### **Auditors' Responsibility**

Our responsibility is to express opinions on these financial statements based on our audit. We conducted our audit in accordance with auditing standards generally accepted in the United States of America. Those standards require that we plan and perform the audit to obtain reasonable assurance about whether the financial statements are free from material misstatement.

An audit involves performing procedures to obtain audit evidence about the amounts and disclosures in the financial statements. The procedures selected depend on the auditors' judgment, including the assessment of the risks of material misstatement of the financial statements, whether due to fraud or error. In making those risk assessments, the auditor considers internal control relevant to the preparation and fair presentation of the financial statements in order to design audit procedures that are appropriate in the circumstances, but not for the purpose of expressing an opinion on the effectiveness of the internal control. Accordingly, we express no such opinion. An audit also includes evaluating the appropriateness of accounting policies used and the reasonableness of significant accounting estimates made by management, as well as evaluating the overall presentation of the financial statements.

We believe that the audit evidence we have obtained is sufficient and appropriate to provide a basis for our audit opinions.

### **Opinions**

In our opinion, the financial statements referred to above present fairly, in all material respects, the respective financial position of the governmental activities and each major fund of Astoria Development Commission, as of June 30, 2013, and the respective changes in financial position, thereof for the year then ended in accordance with accounting principles generally accepted in the United States of America.

### **Emphasis of Matter**

The City adopted the provisions of GASB Statement No. 63, Financial Reporting of Deferred Outflows of Resources, Deferred Inflows of Resources, and Net Position, for the year ended June 30, 2013. Our opinion is not modified with respect to this matter.

### Other Matters

### Required Supplementary Information

Accounting principles generally accepted in the United States of America require that the management's discussion and analysis and required supplementary information, as listed in the table of contents, be presented to supplement the basic financial statements. Such information, although not a part of the basic financial statements, is required by the Governmental Accounting Standards Board, who considers it to be an essential part of financial reporting for placing the basic financial statements in an appropriate operational, economic, or historical context. We have applied certain limited procedures to the required supplementary information in accordance with auditing standards generally accepted in the United States of America, which consisted of inquiries of management about the methods of preparing the information and comparing the information for consistency with management's responses to our inquiries, the basic financial statements, and other knowledge we obtained during our audit of the basic financial statements. We do not express an opinion or provide any assurance on the management's discussion and analysis because the limited procedures do not provide us with sufficient evidence to express an opinion or provide any assurance.

The budgetary comparison schedules presented as Required Supplementary Information, as listed in the table of contents, have been subjected to the auditing procedures applied in the audit of the basic financial statements and certain additional procedures, including comparing and reconciling such information directly to the underlying accounting records used to prepare the financial statements or to the financial statements themselves, and other additional procedures in accordance with auditing standards generally accepted in the United States of America, and in our opinion are fairly stated in all material respects in relation to the basic financial statements taken as a whole.

### Supplementary Information

Our audit was conducted for the purpose of forming opinions on the financial statements that collectively comprise the basic financial statements. The supplementary information, as listed in the table of contents, is presented for purposes of additional analysis and is not a required part of the basic financial statements.

The supplementary information is the responsibility of management and was derived from and relates directly to the underlying accounting and other records used to prepare the basic financial statements. Such information has been subjected to the auditing procedures applied in the audit of the basic financial statements and certain additional procedures, including comparing and reconciling such information directly to the underlying accounting and other records used to prepare the basic financial statements or to the basic financial statements themselves, and other additional procedures in accordance with auditing standards generally accepted in the United States of America. In our opinion, the supplementary information, as listed in the table of contents, is fairly stated, in all material respects, in relation to the basic financial statements as a whole.

### Other Information

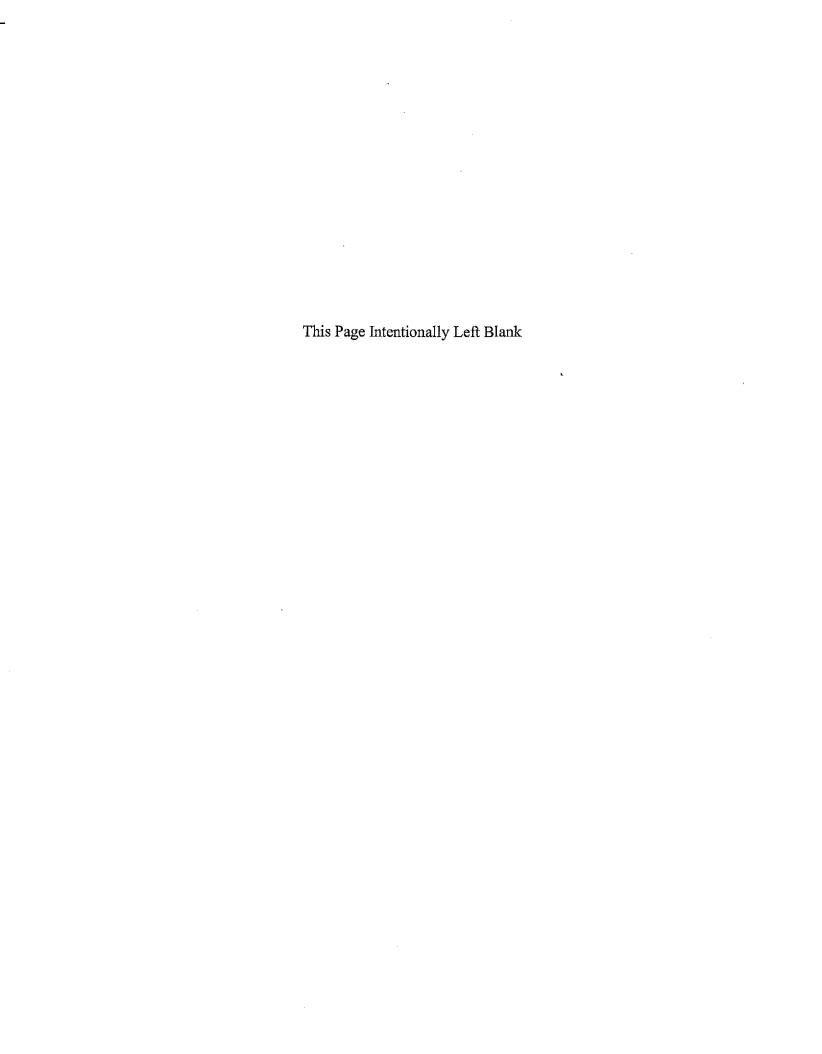
The listing of board members containing their term expiration dates, located before the table of contents, has not been subjected to the auditing procedures applied in the audit of the basic financial statements and, accordingly, we do not express an opinion or provide any assurance on it.

### Report on Other Legal and Regulatory Requirements

In accordance with Minimum Standards for Audits of Oregon Municipal Corporations, we have issued our report dated December 11, 2013, on our consideration of compliance with certain provisions of laws and regulations, including the provisions of Oregon Revised Statutes as specified in Oregon Administrative Rules. The purpose of that report is to describe the scope of our testing of compliance and the results of that testing and not to provide an opinion on compliance.

Roy R Rogers, CPA

PAULY, ROGERS AND CO., P.C.



### MANAGEMENT'S DISCUSSION AND ANALYSIS

This discussion and analysis presents the highlights of the financial activities and financial position for the City of Astoria Urban Renewal Agency (Agency). The analysis focuses on significant financial issues, major financial activities and resulting changes in financial position, budget changes, and issues related to funds and the economic factors affecting the Agency.

Management's Discussion and Analysis (MD&A) focuses on current year activities and resulting changes. Please read it in conjunction with the Agency's financial statements.

### REPORT LAYOUT

The Agency's annual financial report consists of several sections. Taken together they provide a comprehensive financial look at the Agency. The components of the report include the following:

**Management's Discussion and Analysis.** This section of the report provides financial highlights, overview and economic factors affecting the Agency.

**Basic Financial Statements.** These include Statement of Net Position, Statement of Activities, fund financial statements and the notes to the financial statements. Statements of Net Position and Activities focus on an entity-wide presentation using the accrual basis of accounting. They are designed to be more corporate-like in that all activities are consolidated into a total for the Agency.

The Statement of Net Position focuses on resources available for future operations. In simple terms, this statement presents a snapshot view of the assets the Agency owns, the liabilities it owes and the net difference. The net difference is further separated into amounts restricted for specific purposes and unrestricted amounts.

The Statement of Activities focuses on gross and net costs of Agency programs and the extent to which such programs rely upon general tax and other revenues. This statement summarizes and simplifies the user's analysis to determine the extent to which programs are self-supporting and/or subsidized by general revenues.

Fund financial statements focus separately on the Agency's governmental funds. Governmental fund statements follow the more traditional presentation of financial statements. The Agency's governmental funds are presented in their own column and are combined into a column titled "Total Governmental Funds." The budgetary statements for the governmental funds are located in the Required Supplementary Information section.

The notes to the financial statements provide additional disclosures required by governmental accounting standards and provide information to assist the reader in understanding the Agency's financial condition.

**Reports by independent certified public accountants**. Supplemental communication on Agency compliance and internal controls as required by Oregon statutes.

### **AGENCY-WIDE STATEMENTS**

### Statement of Net Position

The Statement of Net Position provides a focus on the unrestricted assets related to the Agency's governmental activities. The statements reflect the long-term liabilities of the Agency.

TABLE 1
STATEMENT OF NET POSITION

	Ac	ernmental stivities 2012	Governmental Activities 2013		
Cash and investments Due from Other Governments	\$	2,701,865 65,018	\$	2,540,513 -	
Accounts Receivable, Net Property Tax receivable		723,702 94,322		685,193 119,452	
Total Assets	\$	3,584,907	\$	3,345,158	
Other Long-term Liabilities Outstanding	\$	133,527 500,000	\$	128,370 387,461	
Total Liabilities		633,527		515,831	
Net Position:					
Restricted for: Urban Renewal Improvements- expendable		2,758,356		2,562,026	
Unrestricted		193,024		275,310	
Total Net Position		2,951,380		2,829,327	
Total Liabilities and Net Position	\$	3,584,907	\$	3,345,158	

Capital assets are recorded in the financial statements of the City of Astoria, since the Agency is a component unit of the City.

### Statement of Activities

The Statement of Activities focuses on the program costs and their matching resources. To the extent a program's cost is not recovered by grants and direct charges, it is paid from general taxes and other resources. This Statement summarizes and simplifies the user's analysis to determine the extent to which programs are self-supporting and/or subsidized by general revenues.

TABLE 2
STATEMENT OF ACTIVITIES

	Net Revenue (Expenses) and Changes in Net Position 2012		(Expens Change Pos	evenue ses) and s in Net ition
EXPENSES				
General Government Interest Contribution to City	\$	(1,094,259) (29,877) -	\$	(869,826) (19,006) (156,350)
Total program expenses		(1,124,136)		(1,045,182)
GENERAL REVENUES				
Property Taxes		842,957		894,240
Interest Other Revenues		17,868 13,791		25,862 3,027
Other Nevertues		10,781	<del></del> _	J,021
Total general revenues and				
special items		874,616		923,129
Change in net position		(249,520)		(122,053)
NET POSITION, BEGINNING		3,200,900		2,951,380
NET POSITION, ENDING	5	2,951,380	. \$	2,829,327

The Agency's tax levy totaled \$953,076 and is restricted to repayment of debt. The debt has been used to finance the improvements identified in the urban renewal plan.

### **FUND FINANCIAL STATEMENTS**

### **Fund Statements**

Following the agency-wide statements is a section containing fund financial statements. The Agency presents all funds as major funds. A Budgetary Comparison Statement is presented for each fund.

### **Budgetary Highlights**

The budget was based upon an effort by management to continue with projects identified in the urban renewal plan and with other projects as opportunities arise.

### Capital Assets and Debt Administration

The Agency incurred a variety of small capital outlay expenditures that were not capitalized. If they were capitalized the related assets would be presented in the financial statements for the City of Astoria and would not appear as assets of the Agency.

As of year-end, the Agency had \$508,216 in debt outstanding compared to \$625,000 last year. The change results from paying off the Liberty Theatre bonds and borrowing \$625,000 from Columbia State Bank in 2012. For more detailed information on the Agency's debt and amortization terms refer to the Notes to the Basic Financial Statements.

### NOTES AND SUPPLEMENTAL INFORMATION

### **Economic Factors**

The Urban Renewal Agency continues to be an important partner in economic development within the City of Astoria, providing necessary infrastructure improvements to support continued growth and quality of service to those within the Agency's boundaries. Increasing property values within the boundaries of the Agency translate into increasing tax increment available. That tax increment is then used to pay debt service on bonds issued to fund projects and improvements.

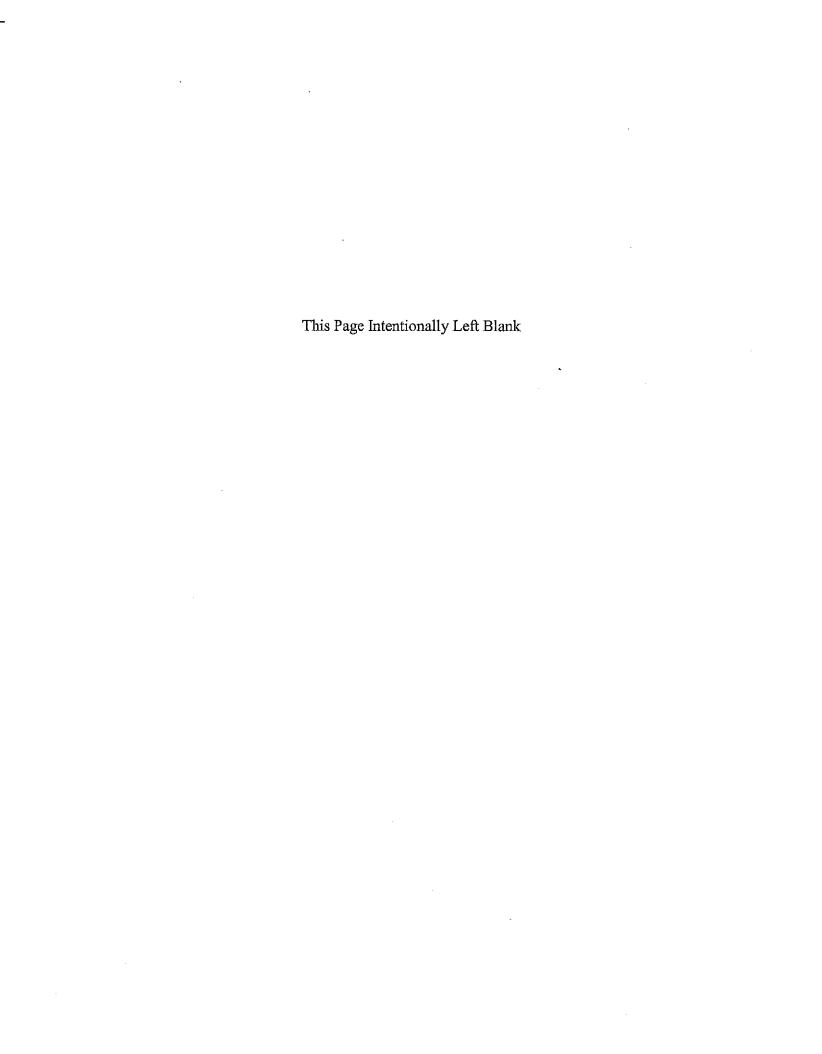
### Next Year's Budgets and Rates

The Agency's budget for fiscal year 2013-14 is highlighted by the anticipation of continuing with the remaining projects in the urban renewal plan.

### Financial Contact

The Agency's financial statements are designed to present users (citizens, taxpayers, customers, investors and creditors) with a general overview of the Agency's finances and to demonstrate the Agency's accountability. If you have questions about the report or need additional financial information, you should contact the Agency's Finance Director at 1095 Duane Street, Astoria, Oregon 97103.

BASIC FINANCIAL STATEMENTS

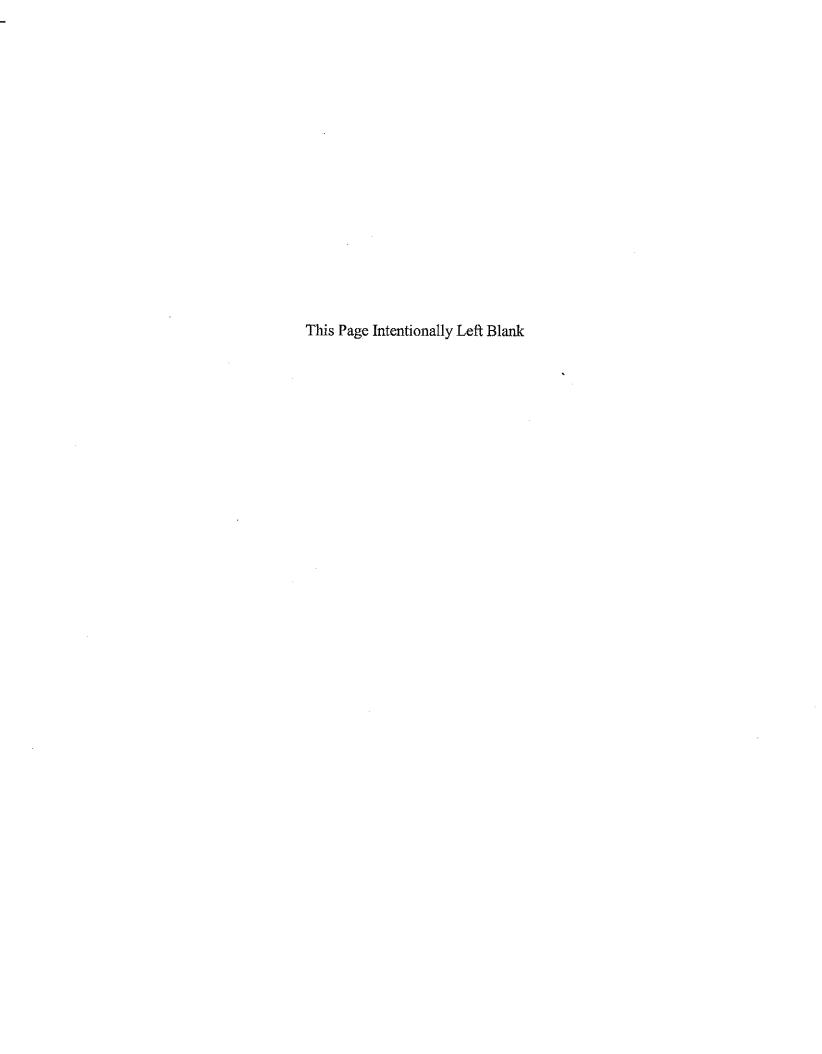


### BASIC FINANCIAL STATEMENTS

The basic financial statements include interrelated sets of financial statements as required by the GASB. The sets of statements include:

- > Government-Wide Financial Statements
- > Fund Financial Statements
  - Governmental Funds

In addition, the notes to the basic financial statements are included to provide information that is essential to a user's understanding of the basic financial statements.



# ASTORIA DEVELOPMENT COMMISSION, OREGON STATEMENT OF NET POSITION June 30, 2013

	overnmental Activities
ASSETS	
Current assets:	
Cash and cash equivalents	\$ 2,540,513
Notes receivable	685,193
Cash with County	21,120
Property taxes receivable	 98,332
Total current assets	 3,345,158
Total assets	 3,345,158
LIABILITIES	
Current liabilities:	
Accounts payable and accrued expenses	\$ 7,615
Current portion of long-term debt	 120,755
Total current liabilities	 128,370
Noncurrent liabilities:	
Noncurrent portion of long-term obligations	 387,461
Total noncurrent liabilities	 387,461
Total liabilities	 515,831
NET POSITION Restricted for:	
Urban renewal improvements - expendable	2,554,017
Unrestricted	2,334,017
OHOSU IVIVA	 2,5,510
Total net position	 2,829,327
Total liabilities and net position	 3,345,158

### ASTORIA DEVELOPMENT COMMISSION, OREGON STATEMENT OF ACTIVITIES For the Fiscal Year Ended June 30, 2013

					Program	Revenues	3			nse Revenue and n Net Position
Functions/Programs	Expenses		Charges for Services		Operating Grants and Contributions		Capital Grants and Contributions		Ge	Total overnmental Activities
Governmental activities:										
General government Interest on long-term debt Contribution to City	\$	869,826 19,006 156,350	\$	- -	\$	<u>:</u>	\$	-	\$	(869,826) (19,006) (156,350)
Total government	\$	1,045,182	\$		\$		\$		\$	(1,045,182)
	Genera Tax	ıl revenues; es:								
		roperty taxes								894,240
		rest and inves	tment ear	nings						25,862
	Oth	er revenues								3,027
	,	Fotal general r	evenues a	nd specia	l items					923,129
		Change in	net positio	on						(122,053)
	Net po	sition - beginn	ning							2,951,380
	Net po	sition - ending	,						\$	2,829,327

## FUND FINANCIAL STATEMENTS Major Governmental Funds

### Astor East #126

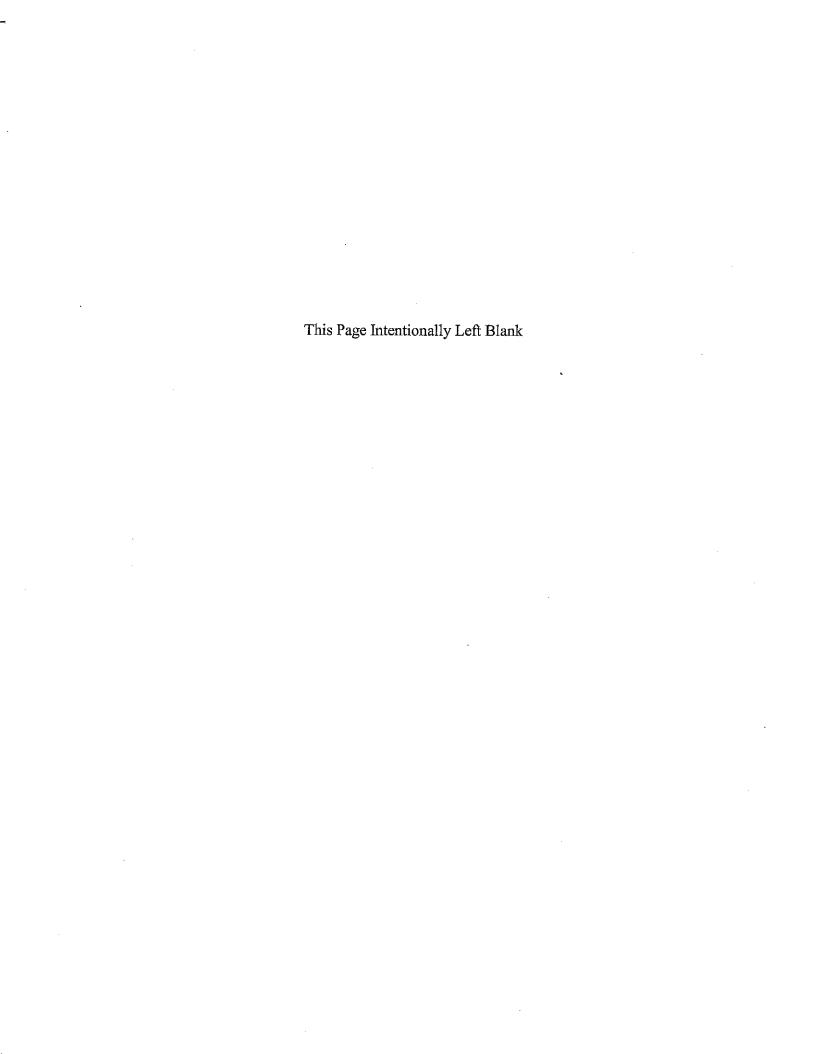
This fund is used to record expenditures related to capital improvement projects. Major sources of revenue and other financing sources are bond proceeds and interest earnings.

### Astor West #127

This fund is used to record expenditures related to capital improvement projects. Major sources of revenue and other financing sources are bond proceeds and interest earnings.

### **Urban Renewal District Bond Fund #114**

Accounts for debt service requirements of a bond issue made for loan to the Liberty Theatre Restoration Group to purchase and restore this historic building.



### ASTORIA DEVELOPMENT COMMISSION, OREGON BALANCE SHEET - GOVERNMENTAL FUNDS June 30, 2013

	Asto	r East #126	Ast	or West #127	Urban Re District Bo #11	nd Fund	Reserv	Bond e Fund	Go	Total vernmental
ASSETS  Cash and cash equivalents  Notes receivable  Cash with County  Property taxes receivable	\$	278,996 353,149 8,022 35,522	\$	2,261,517 332,044 13,098 62,810	\$	- - - -	\$		\$	2,540,513 685,193 21,120 98,332
Total assets		675,689		2,669,469	\$		\$	<u>, -</u>	\$	3,345,158
LIABILITIES AND FUND BALANCES LIABILITIES: Accounts payable and other current liabilities Unearned revenue	\$	4,334 388,671	\$	3,281 394,855	\$	- -	\$	<u>.</u>	\$	7,615 783,526
Total liabilities		393,005		398,136						791,1 <u>41</u>
FUND BALANCES: Restricted for: Urban renwal improvements		282,684	<u></u>	2,271,333		<del>-</del> _				2,554,017_
Total fund balance		282,684	_	2,271,333						2,554,017
Total liabilities and fund balances	\$	675,689	\$	2,669,469	\$		\$			
	Other	•	ts are	not available to e funds.				es and,		783,526
				ling bonds paya reported in the		ue and pa	yable in the	e current		(508,216)
					Net I	Position			\$	2,829,327

### ASTORIA DEVELOPMENT COMMISSION, OREGON

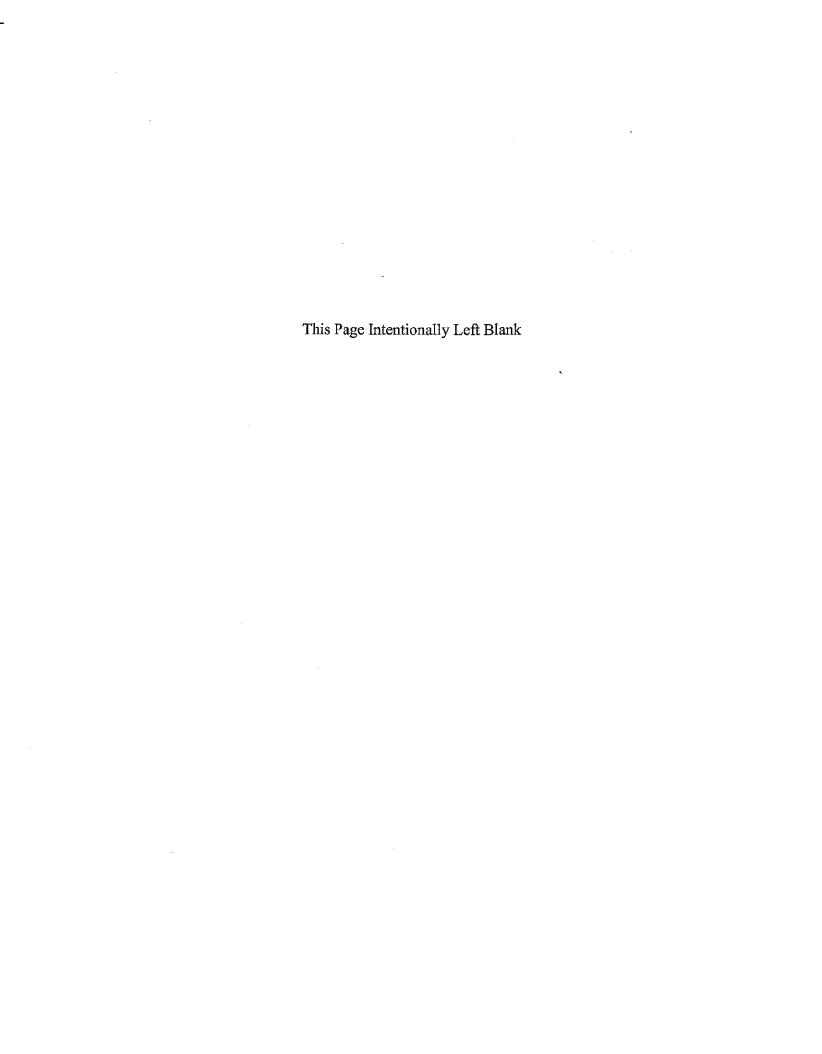
# STATEMENT OF REVENUES, EXPENDITURES, AND CHANGES IN FUND BALANCES - GOVERNMENTAL FUNDS For the Fiscal Year Ended June 30, 2013

	Asto	or East #126	Asto	or West #127	 an Renewal ct Bond Fund #114	 Bond und #115	Go	Total vernmental
REVENUES:								
Taxes	\$	193,263	\$	549,779	\$ 135,786	\$ -	\$	878,828
Interest earnings		10,891		14,967	4	-		25,862
Miscellaneous		3,007		20	-	-		3,027
Delinquent ad valorem taxes		17,568		32,342	 <u> </u>	 <u> </u>		49,910
Total revenues		224,729		597,108	 135,790	 		957,627
EXPENDITURES:								
General government		93,018		55,006	-	-		148,024
Capital outlay		572,734		149,068	-	-		721,802
Debt service:								
Principal		-		-	116,784	-		116,784
Interest					 19,006	 		19,006
Total expenditures		665,752		204,074	 135,790	 		1,005,616
Revenues over (under) expenditures		(441,023)		393,034	-	-		(47,989)
OTHER FINANCING SOURCES (USES):								
Transfers out		(156,350)			 <u> </u>	 		(156,350)
Total other financing sources (uses)		(156,350)			 	 		(156,350)
Net changes in fund balances		(597,373)		393,034	-	-		(204,339)
FUND BALANCES, BEGINNING		880,057		1,878,299		 		2,758,356
FUND BALANCES, ENDING	\$	282,684	\$	2,271,333	\$ <u> </u>	\$ 	\$	2,554,017

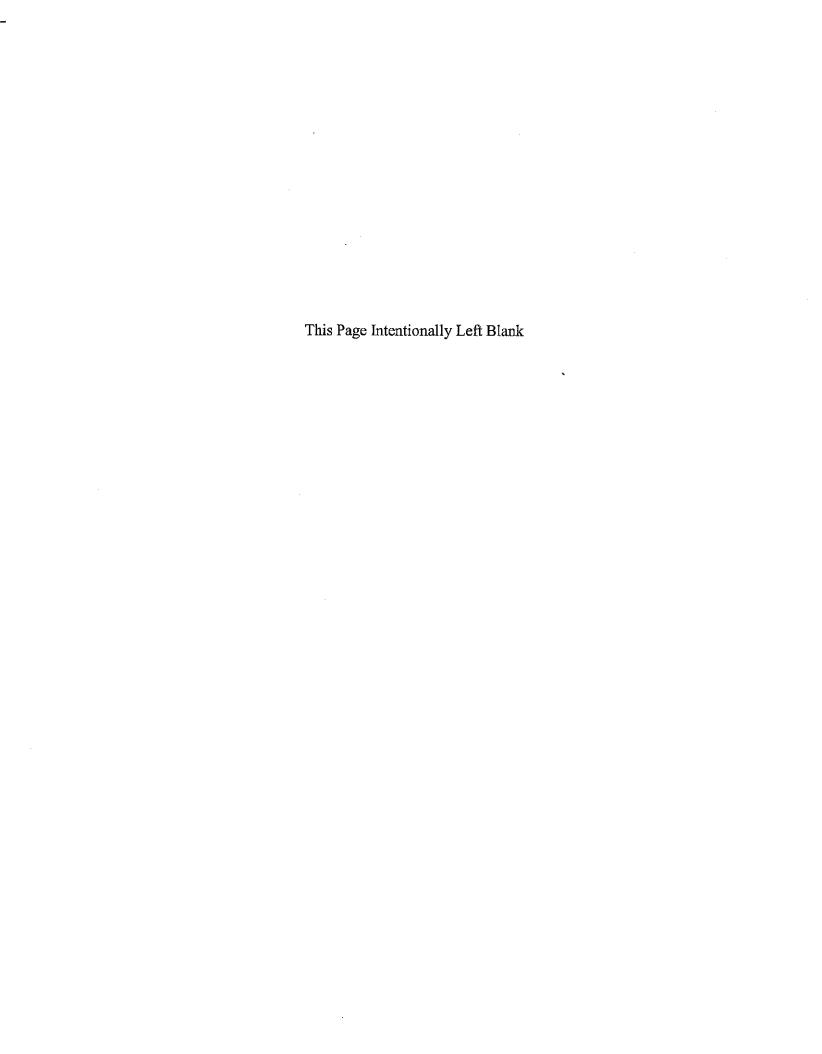
### ASTORIA DEVELOPMENT COMMISSION, OREGON RECONCILIATION OF THE STATEMENT OF REVENUES, EXPENDITURES, AND CHANGES IN FUND BALANCES OF GOVERNMENTAL FUNDS TO THE STATEMENT OF ACTIVITIES For the Fiscal Year Ended June 30, 2013

Amounts reported in the statement of activities are different because:

Net change in fund balances	\$	(204,339)
Some revenue reported in the statement of activities do not provide current financial resources in the governmental funds.		(34,498)
The issuance of long-term debt (e.g., bonds, leases) provides current financial resources to governmental funds, while the repayment of the principal of long-term debt consumes the current financial resources of governmental funds. Neither transaction, however, has any effect on net position. This is the amount by which proceeds exceeded repayments.		116.784
Change in net position of governmental activities	•	(122,053)
Change in net position of governmental activities	<u> </u>	(122,000)



# NOTES TO BASIC FINANCIAL STATEMENTS



### (1) Summary of Significant Accounting Policies

The financial statements of the Agency have been prepared in accordance with Generally Accepted Accounting Principles (GAAP). GAAP statements include all relevant Governmental Accounting Standards Board (GASB) pronouncements.

### A. Description of Reporting Entity

The Astoria Development Commission was established June 18, 1979, under the provisions of the Oregon Revised Statutes, Section 457. The City Council of the City of Astoria is the governing body of the Agency wherein any act of the Council in its capacity as the Agency shall be considered the act of the Agency only and not the City of Astoria. The Agency through the Astoria Development Commission outlined a plan for the rehabilitation, conservation, development or redevelopment of the Urban Renewal Area. This area was determined to be a blighted and deteriorated area which was detrimental to the safety, health and welfare of the inhabitants and users and which impaired the economic values and tax revenues, had harmful effects on rehabilitation, conservation, development and redevelopment of the area as a whole.

The Agency is a legally separate entity governed by the City Council. The Agency Board of Directors is not financially accountable for any other governmental entity. Financial accountability is determined in accordance with criteria set forth in accounting principles generally accepted in the United States of America, primarily on the basis of authority to appoint voting majority of an organization's governing board, ability to impose its will on that organization, the potential for that organization to provide specific benefits or impose specific financial burdens and that organization's fiscal dependency. The Agency is a component unit of the City of Astoria and, as such is included in the financial statements of the City of Astoria for the year ended June 30, 2013.

The Agency has no component units.

### B. Basic Financial Statements

The Agency's financial operations are presented at both the agency-wide and fund financial levels. All activities of the Agency are categorized as governmental.

### Agency-wide financial statements

The statement of net position and the statement of activities display information about the Agency as a whole. All activities of the Agency are categorized as governmental activities.

The Agency uses funds to report its financial position and the results of its operations. Fund accounting is designed to demonstrate legal compliance and to aid financial management by segregating transactions related to certain government functions and activities.

The statement of activities presents a comparison between direct expenses and program revenues for each function of the Agency's governmental activities. Direct expenses are those that are specifically associated with a program or function and, therefore, are clearly identifiable to a particular function. Program revenues include (a) fees, fines, and charges paid by the recipients of goods or services offered by the programs, and (b) grants and contributions that are restricted to meeting the operational or capital requirements of a particular program. Taxes and other items not properly included among program revenues are reported instead as general revenues.

### Fund financial statements

These statements display information at the individual fund level. Each fund is considered to be a separate accounting entity. Funds are classified and summarized as governmental or proprietary. Currently the Agency has only governmental fund types.

#### C. Basis of Presentation

The financial transactions of the Agency are recorded in individual funds. Each fund is accounted for by providing a separate set of self-balancing accounts that comprises its assets, liabilities, reserves, fund equity, revenues and expenditures/expenses. The various funds are reported by generic classification within the financial statements.

The GASB 34 model sets forth minimum criteria (percentage of the assets liabilities, revenues or expenditures/expenses of either fund category or the governmental and proprietary combined) for the determination of major funds. For purposes of presentation, all funds are presented as major funds.

Astor East and Astor West- These funds are considered the General Funds. The General Funds are used to record expenditures related to capital improvements projects. Major sources of revenue and other financing sources are bond proceeds and interest earnings.

Special Revenue Fund- The Bond Reserve Fund is used as a set-aside for 10% of the proceeds of the Liberty Theatre loan in accordance with the terms of the bond indenture for this loan.

Debt Service Fund- The Debt Service Fund is used to retire urban renewal bond principal and interest from property tax revenues.

### D. Measurement Focus and Basis of Accounting

Measurement focus is a term used to describe which transactions are recorded with the various financial statements. Basis of accounting refers to when transactions are recorded regardless of the measurement focus.

The Agency-wide financial statements are reported using the economic resources measurement focus and the full accrual basis of accounting. Revenues are recorded when earned and expenses are recorded when a liability is incurred, regardless of the timing of related cash flows. Grants and similar items are recognized as revenue as soon as all eligibility requirements imposed by the provider have been met.

Governmental fund financial statements are reported using the *current financial resources measurement* focus and the *modified accrual basis of accounting*. Revenues are recognized as soon as they are both measurable and available. Revenues are considered to be available when they are collectible within the current period or soon enough thereafter to pay liabilities of the current period. For this purpose, the Agency considers revenues to be available if they are collected within 60 days of the end of the current fiscal period. Expenditures generally are recorded when a liability is incurred, as under accrual accounting. However, long-term compensated absences are recorded only when payment is due.

Since the governmental fund statements are presented on a different measurement focus and basis of accounting than the agency-wide statements, a reconciliation is necessary to explain the adjustments needed to transform the fund based financial statements into the agency-wide presentation.

### E. Cash and Investments

The Agency considers cash equivalents as all highly liquid investments with maturity of three months or less. Investments included in cash and cash equivalents are reported at fair value.

### F. Receivables and Property Tax Calendar

Uncollected property taxes receivable, which have been collected within sixty days following year-end are considered measurable and available and are recognized as revenue. The remaining balance is recorded as unearned revenue because it is not deemed available to finance operations of the current period. Real and personal property taxes are levied in July of each fiscal year. Property taxes attach as an enforceable lien on property as of July 1, and are payable in three installments on November 15, February 15, and May 15. All property taxes are billed and collected by Clatsop County and remitted to the Agency. Uncollected taxes, including delinquent amounts, are considered substantially collectible or recoverable through liens, and accordingly no allowance for uncollected taxes has been established by management.

### G. Long-term Debt

In the government-wide financial statements, long-term debt and other long-term obligations are reported as liabilities in the Statement of Net Position. Bond premiums and discounts are deferred and amortized over the life of the bonds. Bonds payable are reported net of the applicable bond premium or discount. Bond issuance costs are treated as period costs in the year of issue and are shown as other financial uses.

In the fund financial statements, governmental fund types recognize bond premiums and discounts, as well as bond issuance costs during the current period. The face amount of debt issued is reported as other financial sources while discounts on debt proceeds received are reported as debt service expenditures.

#### H. Deferred Outflows/Inflows of Resources

In addition to assets, the statement of financial position will sometimes report a separate section for deferred outflows of resources. This separate financial statement element, deferred outflows of resources, represents a consumption of net position that applies to future periods and so will not be recognized as an outflow of resources (expenditure) until then.

In addition to liabilities, the statement of financial position will sometimes report a separate section for deferred inflows of resources. This separate financial statement element, deferred inflows of resources, represents an acquisition of net position that applies to future periods and so will not be recognized as an inflow of resources (revenue) until that time.

### I. Fund Balance

In the fund financial statements, fund balance for governmental funds is reported in classifications that comprise a hierarchy based primarily on the extent to which the Agency is bound to honor constraints on the specific purpose for which amounts in the funds can be spent. Fund balance is reported in five components – non-spendable, restricted, committed, assigned and unassigned.

- Non-Spendable Includes items not immediately converted to cash, such as prepaid items and inventory.
- Restricted Includes items that are restricted by external creditors, grantors or contributors, or restricted by legal constitutional provisions.
- Committed Includes items committed by the Agency Board, by formal board action. Commitments of fund balance must be made prior to the end of the fiscal year.
- Assigned Includes items assigned for specific uses, authorized by the Agency. Assignments of fund balance can be done at any time, including after the fiscal year end date.
- Unassigned This is the residual classification used for those balances not assigned to another category.

There were no non-spendable, committed, assigned, or unassigned fund balances as of June 30, 2013.

#### Use of Restricted Resources

When both restricted and unrestricted resources are available for use, it is the Agency's policy to use restricted resources first, then unrestricted resources, as they are needed. When unrestricted resources (committed, assigned, and unassigned) are available for use it is the Agency's policy to use committed resources first, then assigned, and then unassigned as they are needed.

### K. Use of Estimates

In preparing the Agency's financial statements, management is required to make estimates and assumptions that affect the reported amounts of assets and liabilities, the disclosure of contingent assets and liabilities at the date of the financial statements, and the reported amount of revenues and expenses during the reporting period. Actual results could differ from those estimates.

L. Internal activity is eliminated in the agency-wide Statement of Activites.

### (2) Budgetary Information

On or before June 30 of each year, the Agency enacts a resolution approving the budget, appropriating the expenditures, and levying the property taxes. Prior to enacting this resolution, the proposed budget is presented to a budget committee consisting of members of the Agency Board of Directors and a like number of interested citizens. The budget committee presents the budget to the Agency Board of Directors for budget hearings prior to enactment of the resolution. The Agency budgets all funds as required by Oregon Local Budget Law.

### (2) <u>Budgetary Information (Continued)</u>

The resolution authorizing appropriations for each fund sets the legal level of control by which expenditures cannot legally exceed appropriations. Expenditure categories of personal services, materials and services, capital outlay, debt service transfers, and contingency are the legal level of control for all other funds. The detail budget document, however, is required to contain more specific information for the above mentioned expenditure categories. Unexpected additional resources may be added to the budget through the use of a supplemental budget. A supplemental budget requires hearings before the public, publications in newspapers, and adoption by the Agency's Commission. Management may modify original and supplemental budgets by the use of appropriation transfers between the legal levels of control within a fund. Such transfers require approval by the Agency Council. Management may not amend the budget without seeking the approval of the Commission. Appropriations lapse as of year-end.

Budget amounts shown in the required supplementary information and supplementary information reflect the final budget amounts. Disbursements in all funds were within authorized appropriations.

### (3) Cash and Investments

At June 30, 2013 investments included in cash and cash equivalents consist of the following:

	Fair Value
Investments in the State Treasurer's Local Government Investment Pool	\$ 2,540,513
Total cash equivalents	\$ 2,540,513

### Interest rate risk

In accordance with its investment policy, the agency manages its exposure to declines in fair values by limiting the weighted average maturity of its investments portfolio to less than six months. The Agency does not have a formal investment policy that limits investments maturities as a means of managing its exposure to fair value losses arising from increasing interest rates.

### Credit risk

State statutes authorize the Agency to invest in general obligations of the U.S. Government and its agencies, certain bonded obligations of Oregon municipalities, bank repurchase agreements, bankers' acceptances, and the State Treasure's Oregon Local Government Investment Pool, among others. The Agency has no investment policy that would further limit its investment choices. The State Treasurer's Investment Pool operates in accordance with appropriate state laws and regulations, but is not regulated by other laws, organizations or regulations. The reported value of the Pool is the same as the fair value of Pool shares. Investments are regulated by the Oregon Short-Term Fund Board and approved by the Oregon Investment Council (ORS 294.805 to 294.895). The State Treasure's Oregon Local Government Investment Pool is not registered with the SEC as an investment company and is unrated.

### Concentration of credit risk

The Agency does not currently have an investment policy for concentration of credit risk.

### (3) Cash and Investments (Continued)

### Custodial credit risk - deposits

This is the risk that in the event of a bank failure, the Agency's deposits may not be returned. The Federal Depository Insurance Corporation (FDIC) provides insurance for the Agency's deposits with financial institutions up to \$250,000 each for aggregate of all non-interest bearing accounts and the aggregate of all interest bearing accounts at each institution. Deposits in excess of FDIC coverage with institutions participating in the Oregon Public Funds Collateralization Program are considered fully collateralized. As of June 30, 2013, none of the Agency's bank balances were exposed to credit risk.

### Custodial credit risk - investments

For an investment, this is the risk that, in the event of the failure of the counterparty, the Agency will not be able to recover the value of its investments or collateral securities that are in the possession of an outside party. The Agency did not have investments of this type during fiscal year 2012-13 nor did it have any investments of this type at June 30, 2013. The Agency maintains a cash and cash equivalents pool that is available for use by all funds. Each fund type's portion of this pool is displayed on the combined balance sheet as "Cash and cash equivalents."

#### (4) Due from Other Governments

The City of Astoria entered into an intergovernmental agreement for payment of a potential tax refund with Clatsop County on August 17, 2009. The intergovernmental agreement was entered into based on a property tax appeal by Georgia-Pacific Consumer Projects, owner of Wauna Mill. The County reached a \$2,500,000 settlement with Wauna Mill in Spring 2012. This payment will be paid off with a 10-year loan with an interest rate of 3.4%. The City of Astoria share is estimated at \$250,000. This indicates that future tax disbursements may be withheld of which the City's share, including the component unit Urban Renewal Districts, is approximately \$25,000 per year.

During FYE June 30, 2011 based on the adopted intergovernmental agreement Clatsop County refunded property taxes withheld from taxing districts. The Astor East and Astor West Urban Renewal District share of that refund was \$28,491 and \$36,527, respectively. These amounts were paid to the respective Urban Renewal Funds by the City during FYE June 30, 2013.

### (5) Notes Receivable

As economic development activities, the Astor East (AEURD) and Astor West (AWURD) Urban Renewal Districts have entered into agreements to loan three entities amounts to upgrade their facilities. AEURD has loans receivable of: 1- \$268,058 from Astor Hotel, Inc. for improvements to the John Jacob Astor Hotel; and 2- \$85,091 from Big Beams to rehab the old Lovell Auto building as a brewery. AWURD has a loan receivable of \$332,044 from Union Fish, LLC for improvements to the facility referred to as the "Red Building". The loans are administered for the districts by Enterprise Cascadia. Loan payments are current.

### (6) Long-term Debt

Changes in General Long-term Liabilities: During the year ended June 30, 2013, long-term liability activity was as follows:

					Amounts
Governmental	Beginning			Ending	Due within
Activities	Balance	Additions	Reductions	Balance	One Year
Loan Payable	<u>\$ 625,000</u>	\$	\$ 116,784	\$ 508,216	\$ 120,755

### Loans Payable

On June 27, 2012 Astor East Urban Renewal District borrowed \$625,000 from Columbia State Bank.

Debt requirements are summarized below:

		Governr	nental Ac	tivities	 
Fiscal Year End	_	Principal		Interest	Total
June 2014	\$	120,755	\$	15,227	\$ 135,982
June 2015		124,860		11,051	135,911
June 2016		129,106		6,734	135,840
June 2017		133,495		2,269	 135,764
Total	\$	508,216	\$	35,281	\$ 543,497

### (7) Unearned Revenue

Unearned revenue as of June 30, 2013 consists of uncollected property taxes not deemed available to finance operations of the current period and the amounts outstanding for the loans to Astor Hotel, Inc. and Union Fish, LLC.

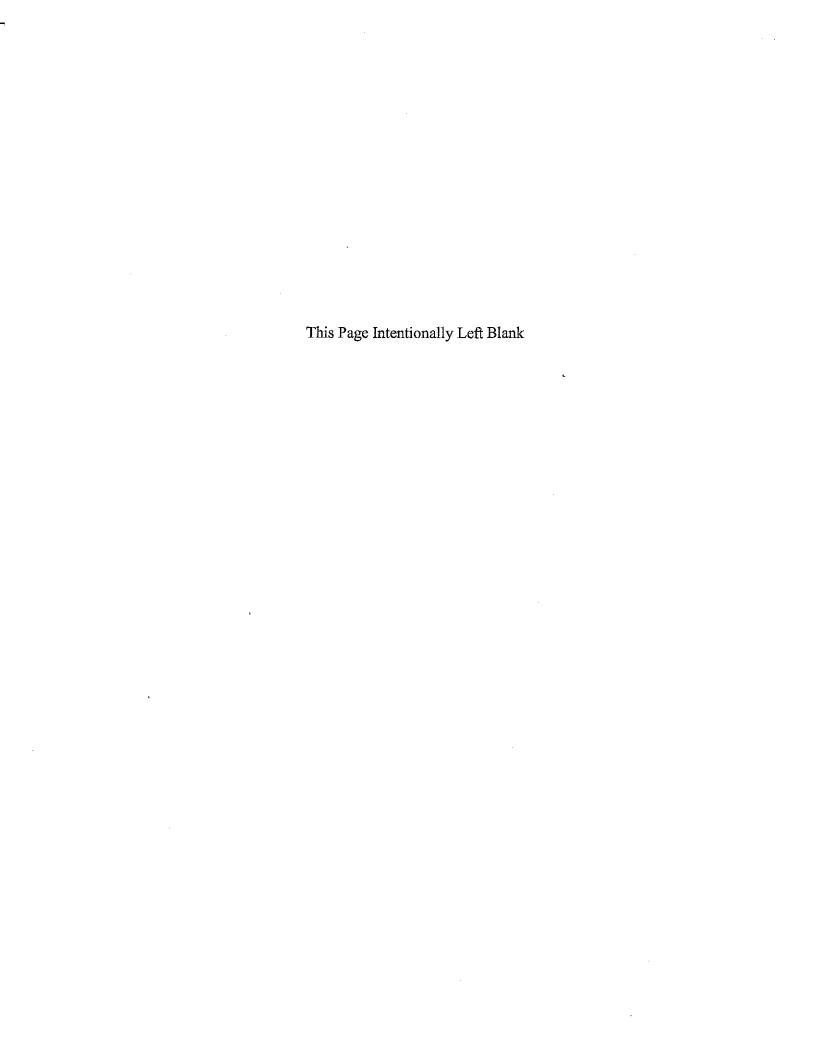
### (8) Risk Management

The Agency is exposed to various risks of loss and insurance coverage is provided by the Agency of Astoria, which carries commercial insurance. Settled claims resulting from risks of loss have not exceeded commercial insurance coverage in any of the past three years.

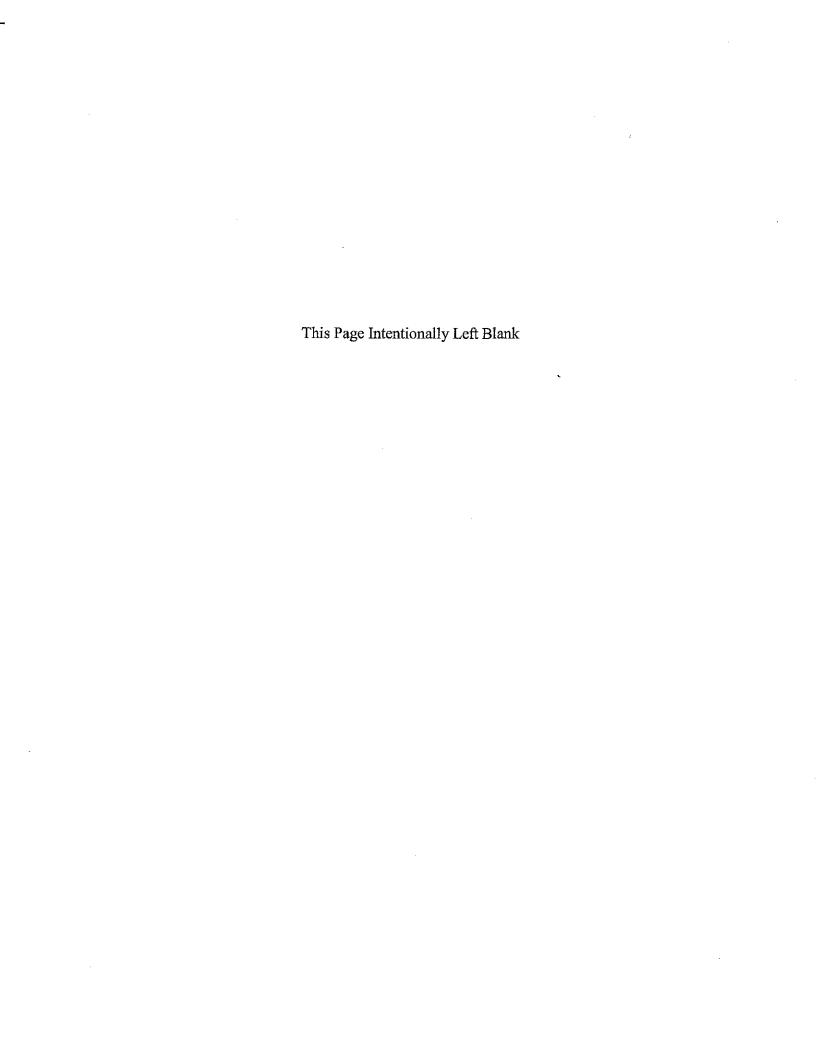
### (9) Property Tax Limitations

The State of Oregon imposes a constitutional limit on property taxes for schools and nonschool government operations. School operations include community colleges, local school districts, and education service districts. The limitation provides that property taxes for nonschool operations are limited to \$10.00 for each \$1,000 of property market value. This limitation does not apply to taxes levied for principal and interest on general obligation bonded debt.

The State further reduced property taxes by replacing the previous constitutional limits on tax bases with a rate and value limit in 1997. This reduction is accomplished by rolling property values back to their 1995-96 values less 10% and limiting future tax value growth of each property to no more than 3% per year, subject to certain exceptions. Taxes levied to support bonded debt are exempted from the reductions. The State Constitution sets restrictive voter approval requirements for most tax and many fee increases and new bond issues, and requires the State to minimize the impact to school districts from the impact of the tax cuts.



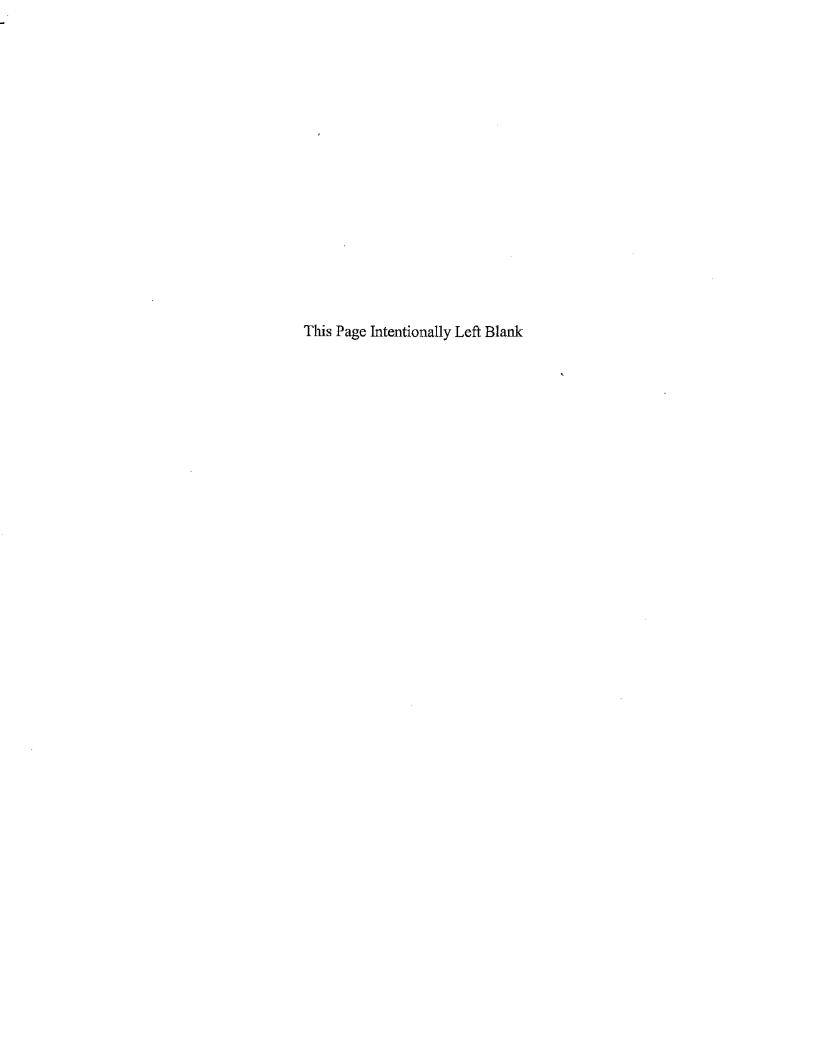
# REQUIRED SUPPLEMENTARY INFORMATION



#### REQUIRED SUPPLEMENTARY INFORMATION

Required supplementary information includes financial information and disclosures that are required by GASB but are not considered a part of the basic financial statements.

- > Budgetary Comparison Schedules
  - Astor East #126
  - Astor West #127
  - Urban Renewal District Bond Fund #114



### ASTORIA DEVELOPMENT COMMISSION, OREGON ASTOR EAST #126

## SCHEDULE OF REVENUE, EXPENDITURES, AND CHANGES IN FUND BALANCE - BUDGET AND ACTUAL For the Fiscal Year Ended June 30, 2013

		Bud	dget					ariance Positive
	(	Original		Final		Actual	(Negative)	
REVENUES:								
Taxes	\$	105,130	\$	200,000	\$	193,263	\$	(6,737)
Interest earnings		500		3,100		10,891		7,791
Miscellaneous		49,000		49,000		3,007		(45,993)
Delinquent ad valorem taxes		15,000		15,000		17,568		2,568
Total revenues		169,630		267,100		224,729		(42,371)
EXPENDITURES:								
Materials and service		154,510		95,000		93,018		1,982
Capital outlay		200,000		575,000		572,734		2,266
Debt service:								
Principal		80,000		-		-		-
Contingency		10,120		75,000				75,000_
Total expenditures		444,630		745,000		665,752		79,248
Revenues over (under) expenditures		(275,000)		(477,900)		(441,023)		36,877
OTHER FINANCING SOURCES (USES):								
Transfers out				(156,350)		(156,350)		
Net changes in fund balances		(275,000)		(634,250)		(597,373)		36,877
FUND BALANCE, BEGINNING	<u></u>	275,000		845,600		880,057		34,457
FUND BALANCE, ENDING	_ \$			211,350	\$	282,684	\$	71,334

### ASTORIA DEVELOPMENT COMMISSION, OREGON ASTOR WEST #127

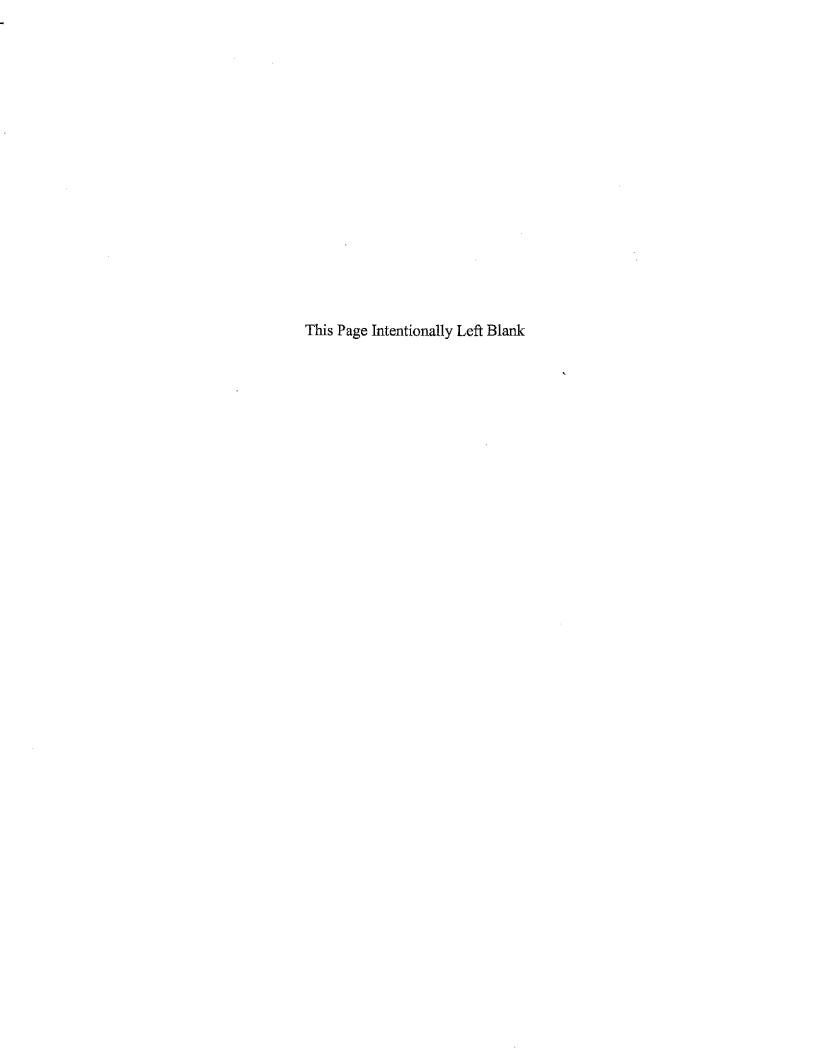
## SCHEDULE OF REVENUES, EXPENDITURES, AND CHANGES IN FUND BALANCE - BUDGET AND ACTUAL

For the Fiscal Year Ended June 30, 2013

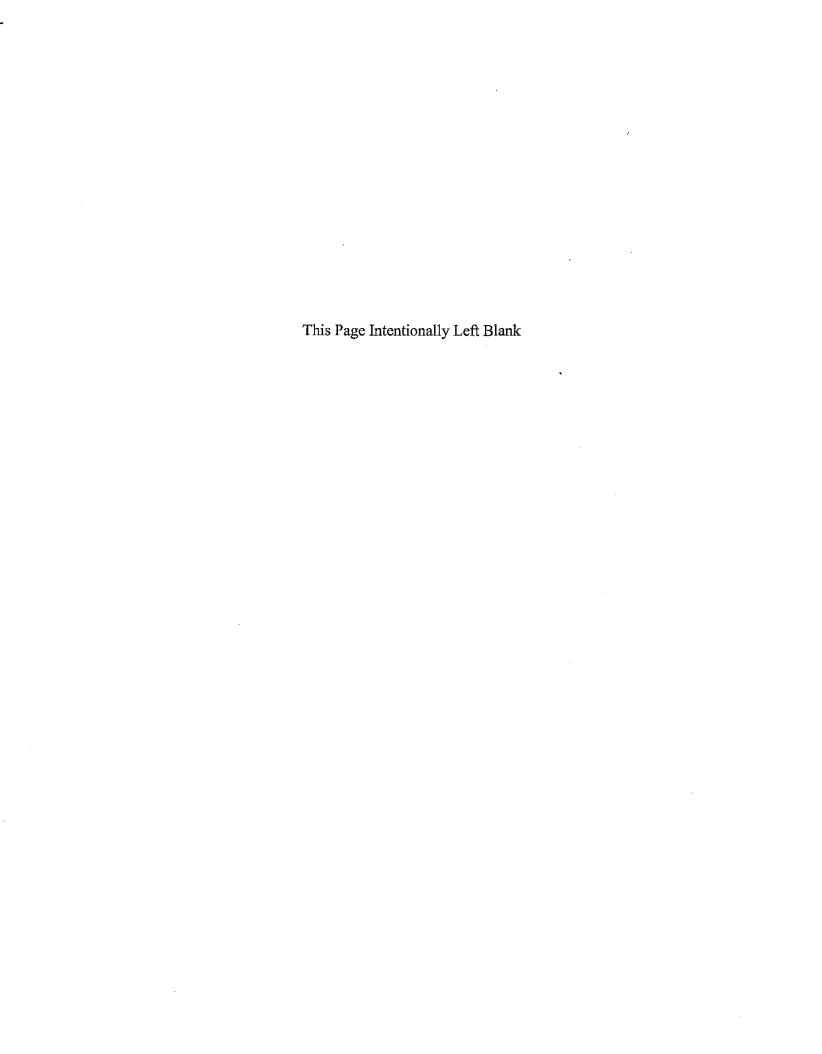
	Budget							Variance Positive
	Original		Final		Actual		(Negative)	
REVENUES:								
Taxes	\$	549,970	\$	549,970	\$	549,779	\$	(191)
Interest earnings		6,850		6,850		14,967		8,117
Miscellaneous		1,200		1,200		20		(1,180)
Delinquent ad valorem taxes		20,000		20,000		32,342		12,342
Total revenues		578,020		578,020		597,108		19,088
EXPENDITURES:								
Materials and service		192,280		192,280		55,006		137,274
Capital outlay		1,500,000		1,500,000		149,068		1,350,932
Contingency		238,500		238,500				238,500
Total expenditures		1,930,780		1,930,780		204,074		1,726,706
Revenues over (under) expenditures		(1,352,760)		(1,352,760)		393,034		1,745,794
FUND BALANCES, BEGINNING		1,928,350		1,928,350		1,878,299		(50,051)
FUND BALANCES, ENDING	\$	575,590	\$	575,590	\$	2,271,333	\$	1,695,743

#### ASTORIA DEVELOPMENT COMMISSION, OREGON URBAN RENEWAL DISTRICT BOND FUND #114 SCHEDULE OF REVENUES, EXPENDITURES, AND CHANGES IN FUND BALANCE - BUDGET AND ACTUAL For the Fiscal Year Ended June 30, 2013

		Bu	dget					/ariance Positive
		Original	Final		Actual		(Negative)	
REVENUES:								
Taxes	\$	147,500	\$	147,500	\$	135,786	\$	(11,714)
Interest earnings		20		20		4		(16)
Total revenues		147,520		147,520		135,790		(11,730)
EXPENDITURES:								
Debt service:								
Principal		125,000		125,000		116,784		8,216
Interest	-	22,630		22,630		19,006		3,624
Total expenditures		147,630		147,630		135,790		11,840
Revenues over (under) expenditures		(110)		(110)		-		110
FUND BALANCES, BEGINNING		450		450				(450)
FUND BALANCES, ENDING	\$	340	\$	340	\$		\$	(340)



# SUPPLEMENTARY INFORMATION



#### ASTORIA DEVELOPMENT COMMISSION, OREGON URD BOND RESERVE FUND #115 SCHEDULE OF REVENUES, EXPENDITURES, AND CHANGES IN FUND BALANCE - BUDGET AND ACTUAL For the Fiscal Year Ended June 30, 2013

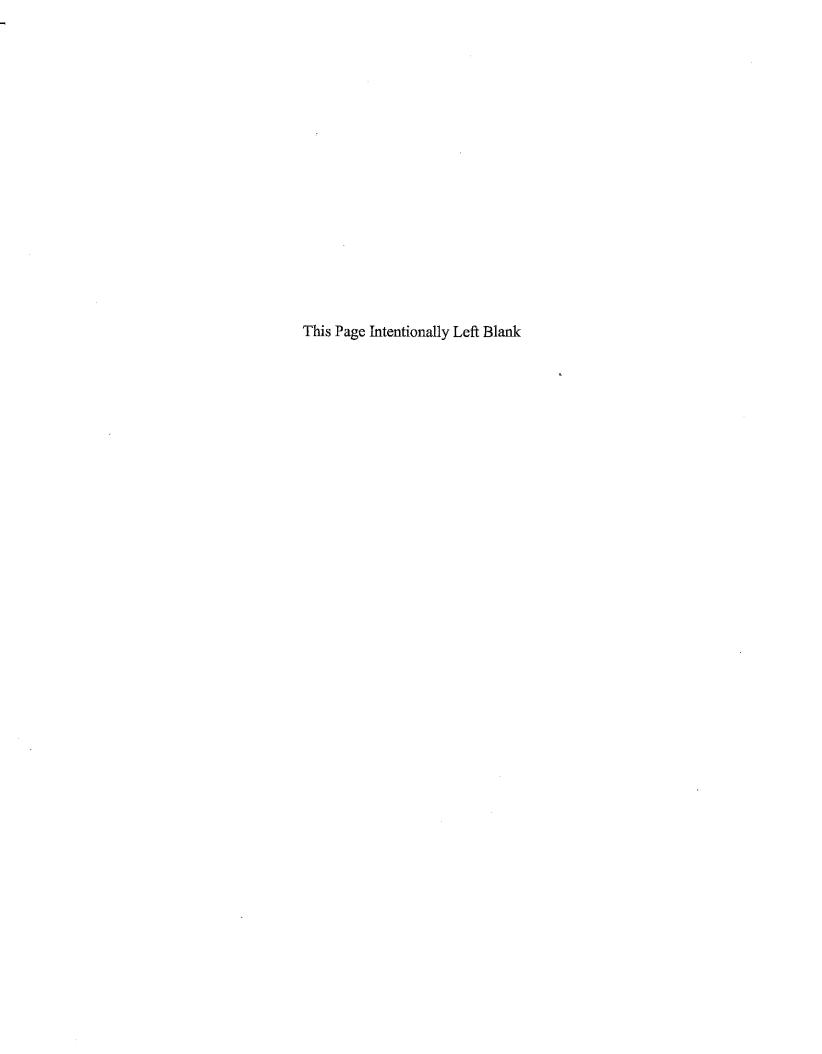
		_Bu	dget			Variance Positive
		Original		Final	Actual	 (Negative)
REVENUES: Interest earnings	<u>\$</u>	700	\$	700		\$ (700)
FUND BALANCES, BEGINNING		145,800		145,800		 (145,800)
FUND BALANCES, ENDING	\$	146,500	\$	146,500	<u>\$</u>	\$ (146,500)

#### Astoria Development Commission Schedule of Tax Transactions Year Ended June 30, 2013

	Tax Year	Taxes Receivable 6/30/2012	Tax Levy	Tax Collected	Rebate	Net Paid	Sheriff's Assessment	Cancellations & Other	Taxes Receivable 6/30/2013	Interest Received
Urban Renewal Agency	2012-13	_	953,076	904,622	(23,413)	881,209	201	2,336	46,318	615
of the City of Astoria	2011-12	44,094	-	16,575	-	16,575	_	4,761	22,758	1,445
(Component Unit)	2010-11	24,613	-	9,178	-	9,178	-	132	15,303	1,644
	2009-10	17,299	-	7,895	-	7,895	-	115	9,289	2,194
	2008-09	5,970	-	3,102	-	3,102	_	73	2,795	992
	2007-08	1,055	-	252	-	252	-	81	722	109
	Prior Years	1,290	-	50	-	50	-	93	1,147	53
Total Urban Renewal Age	ency	94,321	953,076	941,674	(23,413)	918,261	201	7,590	98,332	7,052

Cash Collected by County Treasure	918,261			
Accrued in prior year		(17,225)		
Accrued in current year		21,106		
Taxes in lieu	8	6,596		
Total Property Tay Revenue per Fins	928 738			

## REPORTS ON LEGAL AND OTHER REGULATORY REQUIREMENTS





PAULY, ROGERS, AND Co., P.C. 12700 SW 72<sup>nd</sup> Ave. Tigard, OR 97223 (503) 620-2632 (503) 684-7523 FAX www.paulyrogersandcocpas.com

December 11, 2013

#### Independent Auditors' Report Required by Oregon State Regulations

We have audited the basic financial statements of the Astoria Development Commission (a component unit of the City of Astoria) as of and for the year ended June 30, 2013, and have issued our report thereon dated December 11, 2013. We conducted our audit in accordance with auditing standards generally accepted in the United States of America.

#### Compliance

As part of obtaining reasonable assurance about whether the basic financial statements are free of material misstatement, we performed tests of compliance with certain provisions of laws, regulations, contracts, and grants, including the provisions of Oregon Revised Statues as specified in Oregon Administrative Rules 162-10-000 through 162-10-320 of the Minimum Standards for Audits of Oregon Municipal Corporations, noncompliance with which could have a direct and material effect on the determination of financial statements amounts. However, providing an opinion on compliance with those provisions was not an objective of our audit, and accordingly, we do not express such an opinion.

We performed procedures to the extent we considered necessary to address the required comments and disclosures which included, but were not limited to the following:

- Deposit of public funds with financial institutions (ORS Chapter 295)
- Indebtedness limitations, restrictions and repayment.
- Budgets legally required (ORS Chapter 294).
- Insurance and fidelity bonds in force or required by law.
- Authorized investment of surplus funds (ORS Chapter 294).
- Public contracts and purchasing (ORS Chapters 279A, 279B, 279C).

In connection with our testing nothing came to our attention that caused us to believe the City of Astoria Urban Renewal Agency was not in substantial compliance with certain provisions of laws, regulations, contracts, and grants, including the provisions of Oregon Revised Statutes as specified in Oregon Administrative Rules 162-10-000 through 162-10-320 of the Minimum Standards for Audits of Oregon Municipal Corporations, except for the following:

1. On the advertised notice of the budget hearing the statement of indebtedness was left blank, therefore not separating the amounts between principal and interest.

#### OAR 162-10-0230 Internal Control

In planning and performing our audit, we considered the internal controls over financial reporting as a basis for designing our auditing procedures for the purpose of expressing our opinions on the financial statements, but not for the purpose of expressing an opinion on the effectiveness of the internal control over financial reporting. Accordingly, we do not express an opinion on the effectiveness of the internal controls over financial reporting.

We noted matters involving the internal control structure and its operation that we consider to be significant deficiencies under standards established by the American Institute of Certified Public Accountants, which are noted in our management letter dated December 11, 2013.

This report is intended solely for the information and use of the council members and management and the Oregon Secretary of State and is not intended to be and should not be used by anyone other than these parties.

ROY R. ROGERS, CPA

PAULY, ROGERS AND CO., P.C.